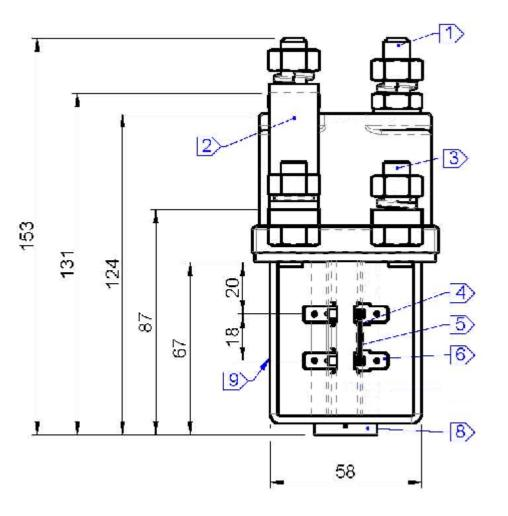
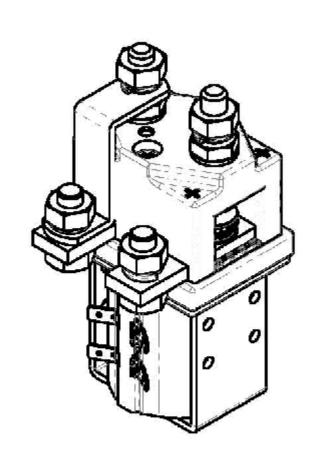
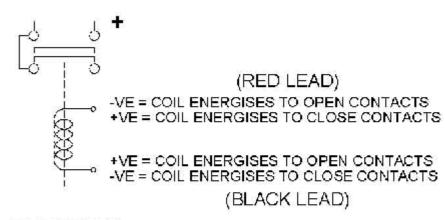


- 1) M10 MAIN TERMINALS TO BE TIGHTENED WITHIN RANGE 13.4 14.6Nm
- 2 CRANKED LINK FITTED HERE
- 3 M10 NORMALLY CLOSED CONTACT TO BE TIGHTENED WITHIN RANGE 13.4 - 14.6Nm
- 4 RED COIL LEAD
- 5 BLACK COIL LEAD
- 6) 6.3mm SPADE TERMINALS FOR COIL CONNECTIONS





- 8 ARMATURE CAP FITTED
- 9 SWITCH IDENTITY LABEL FITTED HERE
- 10 M5 MOUNTING HOLES (8 OFF, 4 PER SIDE)
- YELLOW WARNING LABEL FITTED HERE



ELECTRICAL SCHEMATIC

Г	DATA AT 20 DEGREE CELSIUS						
	SMITCH TYPE	VCLTACE	COL RESISTANCE	PULL IN Volta	DROP-CUT	RESISTOR (0.25W)	DODE
Г	SW201 362M	12V KT	4,00	8.0V max	8.0V max		202

RED Winches

www.red-winches.com ULTIMATE PERFORMANCE WINCH